

AP[®] Japanese Language and Culture 2010 Free-Response Questions

The College Board

The College Board is a not-for-profit membership association whose mission is to connect students to college success and opportunity. Founded in 1900, the College Board is composed of more than 5,700 schools, colleges, universities and other educational organizations. Each year, the College Board serves seven million students and their parents, 23,000 high schools, and 3,800 colleges through major programs and services in college readiness, college admission, guidance, assessment, financial aid and enrollment. Among its widely recognized programs are the SAT®, the PSAT/NMSQT®, the Advanced Placement Program® (AP®), SpringBoard® and ACCUPLACER®. The College Board is committed to the principles of excellence and equity, and that commitment is embodied in all of its programs, services, activities and concerns.

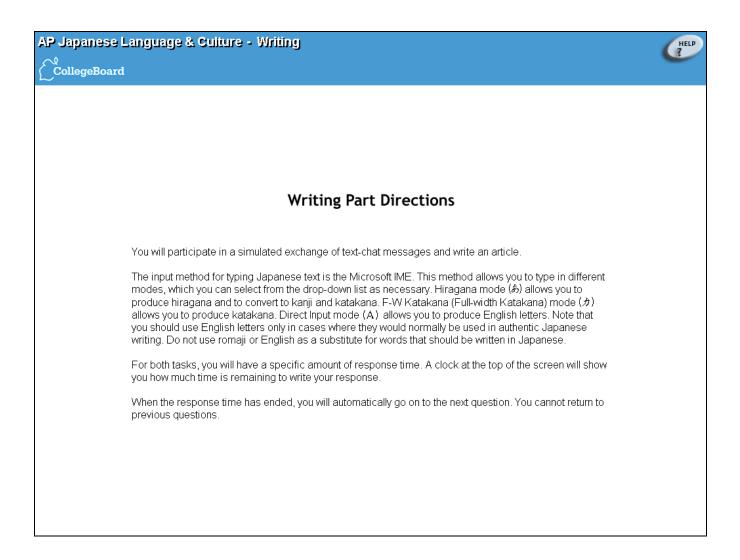
© 2010 The College Board. College Board, ACCUPLACER, Advanced Placement Program, AP, AP Central, SAT, SpringBoard and the acorn logo are registered trademarks of the College Board. Admitted Class Evaluation Service is a trademark owned by the College Board. PSAT/NMSQT is a registered trademark of the College Board and National Merit Scholarship Corporation. All other products and services may be trademarks of their respective owners. Permission to use copyrighted College Board materials may be requested online at: www.collegeboard.com/inquiry/cbpermit.html.

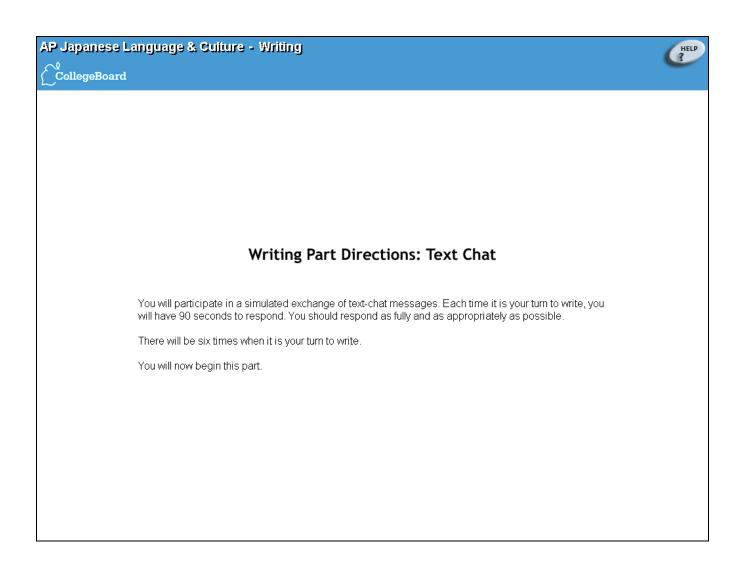
Visit the College Board on the Web: www.collegeboard.com. AP Central is the official online home for the AP Program: apcentral.collegeboard.com.

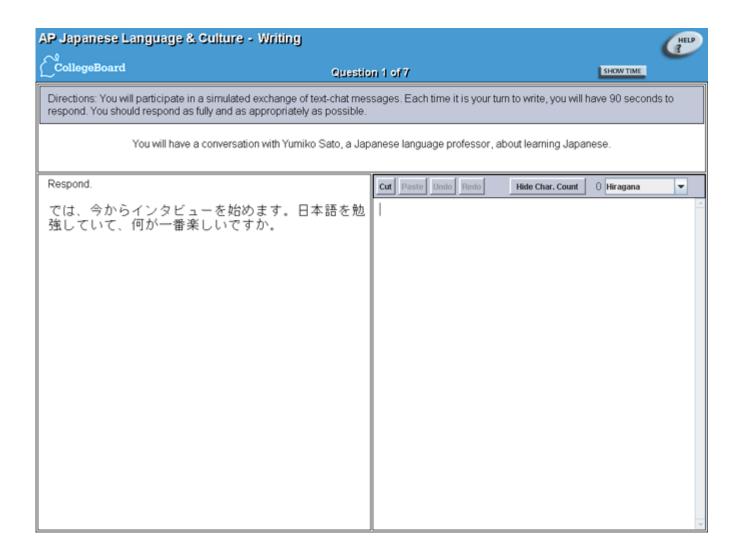
Overview

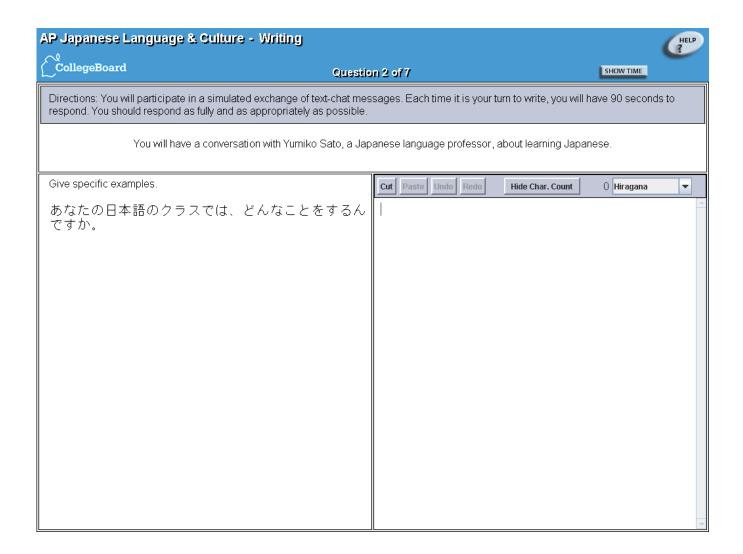
Key screen images from the free-response section of the AP Japanese Language and Culture Exam are included in this document. The actual exam includes other screens, such as message boxes and help screens, which students may view while taking the exam. On screens where the "Show Time" button appears, students have the option to display the time remaining to complete the task. The exam screens are dynamic, with changing information (e.g., audio progress bar, count-down clock), while the screen images that follow are static, representing a particular moment during the exam.

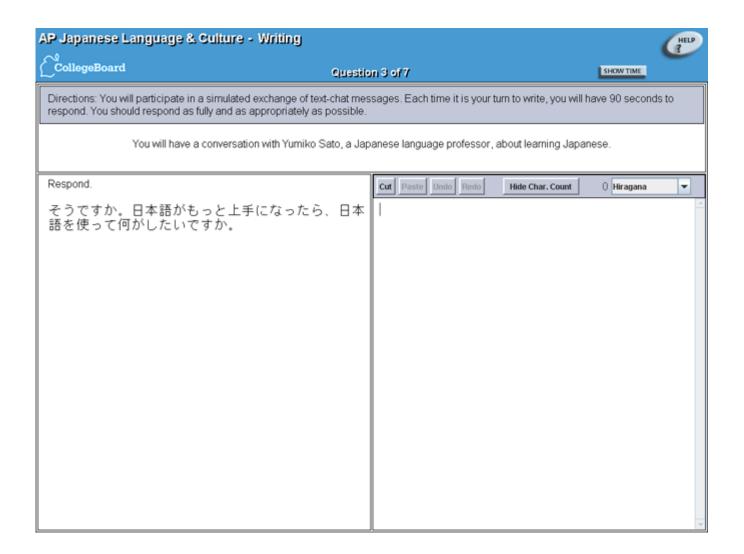
This document also includes scripts for recorded material that students heard during the exam. However, recording scripts are not provided for directions screens, where the audio portion matches verbatim the text appearing on the screen.



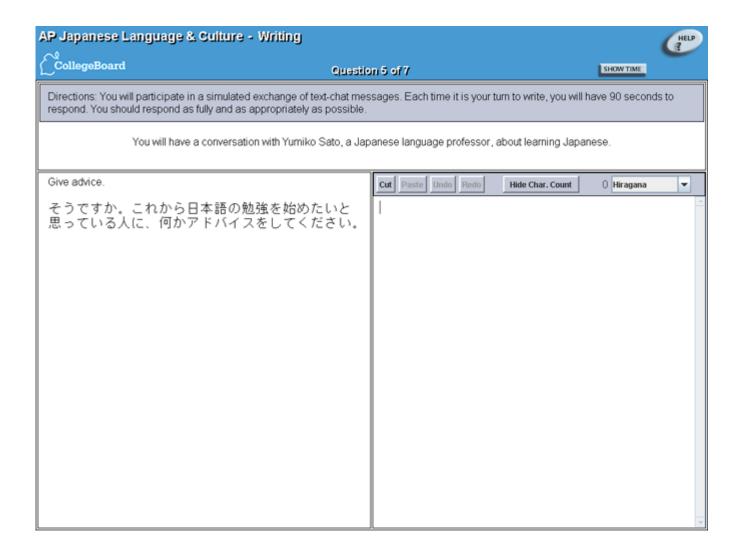


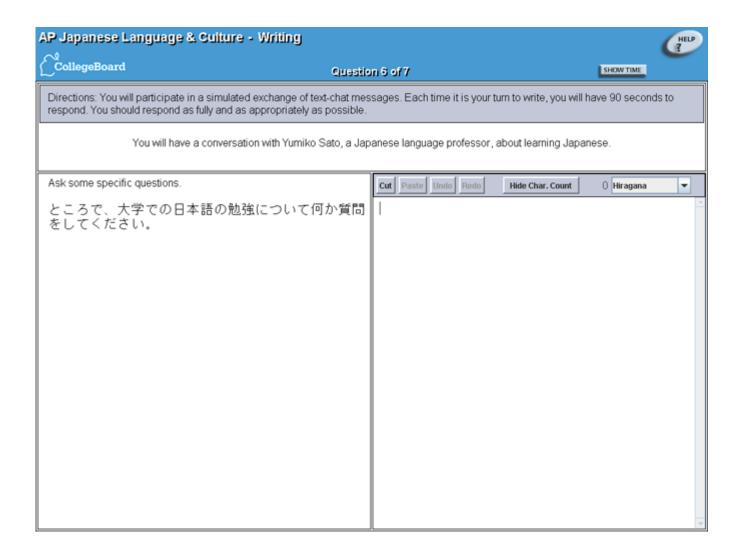




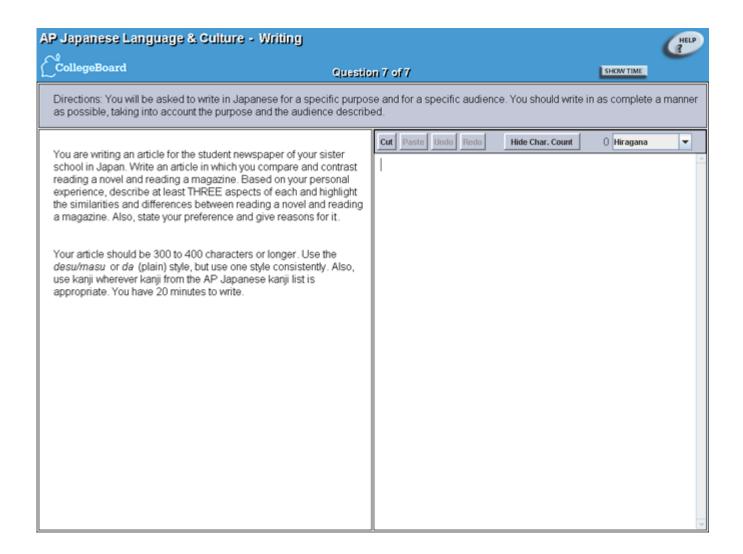


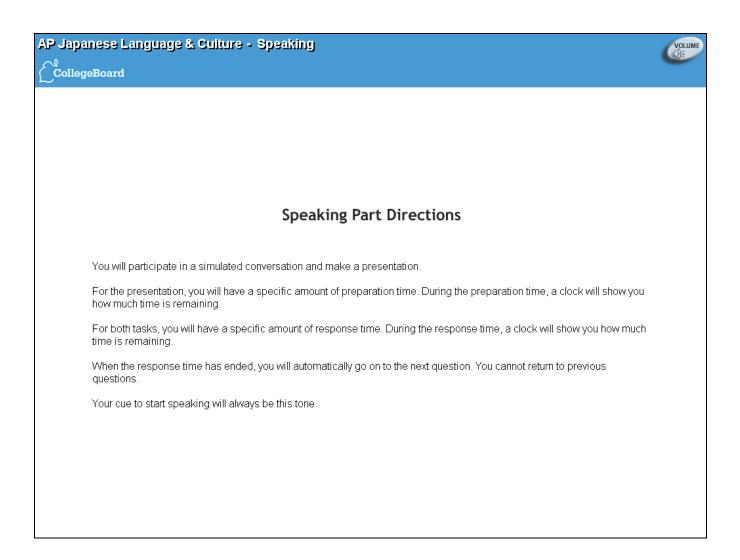


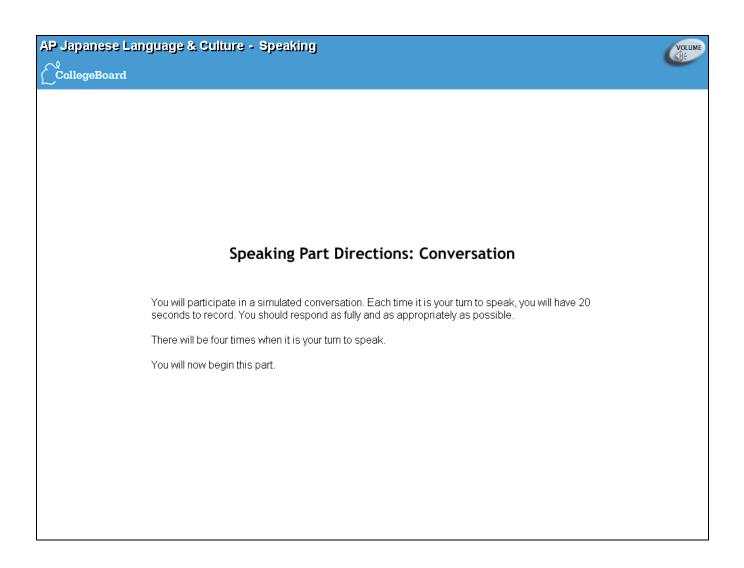


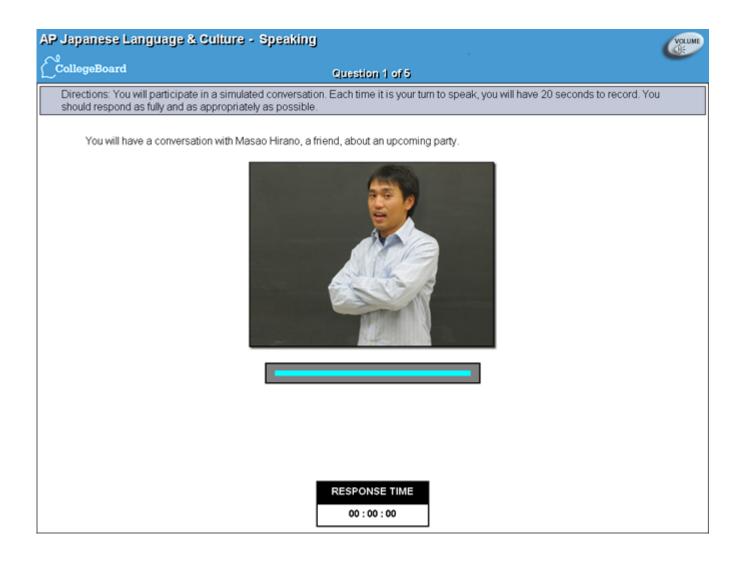












Note: Students saw the exam screen above for each of the individual questions that together compose this task. Only the screen image for the first question is shown here, but during the exam, each of the screens indicated the number of the question the students were responding to.

The following text is the recording script for the audio portion of the task shown in the previous screen image. Students heard this audio during the exam administration, but this text does not appear in the exam and is provided here for reference only.

N: You will have a conversation with Masao Hirano, a friend, about an upcoming party.

Speaking Question 1 of 5

MA: 今度のパーティのことなんだけど、夜がいい? それとも、昼がいい?

[TONE]

(20 seconds)

Speaking Question 2 of 5

MA: あ、いいね。クラスのみんなが楽しめるパーティにしたいんだけど、何をしたらいいかな?

[TONE]

(20 seconds)

Speaking Question 3 of 5

MA: あ、そう。どうしてそう思うのか、もうちょっとくわしく話してくれる?

[TONE]

(20 seconds)

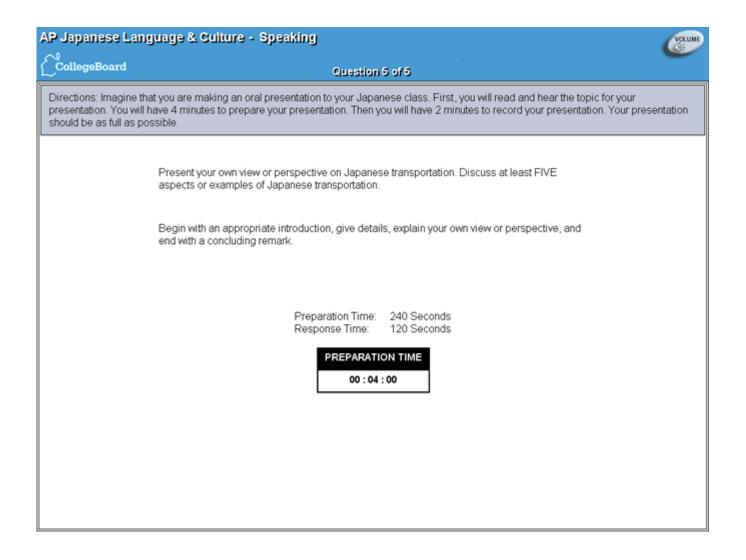
Speaking Question 4 of 5

MA: ああ、なるほど。いつも、ありがとう。じゃ、またパーティの手伝い、よろしく。

[TONE]

(20 seconds)

AP Japanese Language & Culture - Speaking CollegeBoard	VOLUME ÚÉ
Speaking Part Directions: Cultural Perspective Presentation	
Imagine that you are making an oral presentation to your Japanese class. First, you will read and hear the topic for your presentation. You will have 4 minutes to prepare your presentation. Then you will have 2 minutes to record your presentation. Your presentation should be as full as possible.	
You will now begin this part.	



The following text is the recording script for the audio portion of the task shown in the previous screen image. Students heard this audio during the exam administration, but this text does not appear in the exam and is provided here for reference only.

Speaking Question 5 of 5

N: Present your own view or perspective on Japanese transportation. Discuss at least FIVE aspects or examples of Japanese transportation.

Begin with an appropriate introduction, give details, explain your own view or perspective, and end with a concluding remark.

N: You have four minutes to prepare your presentation.

(240 seconds)

N: You have two minutes to record your presentation.

[TONE]

(120 seconds)